
SGSXP305TS 30-INCH GAS COOKTOP

MASTERPIECE® PEDESTAL STAR® BURNER SERIES







FEATURES & BENEFITS

- Patented Star® Burner's unique five-point design offers more ports and more flame distribution that a round burner
- QuickClean Base® with a teardrop emboss reduces food buildup near the base and contains liquid spills for quick cleaning
 - Raised pedestal burner allows a hand or sponge to fit easily under each burner to wipe the surface clean
- ExtraLow® Select burner with 5 precise settings is perfect for simmering or holding foods and melting chocolate without scorching or burning
- → Progressive illuminated light ring around each knob indicates burners in use

ACCESSORIES (OPTIONAL)



SWOKRINGW Wok Ring



SGRIDDLEW Griddle



SKNOBLUW Metallic Blue Knob Kit



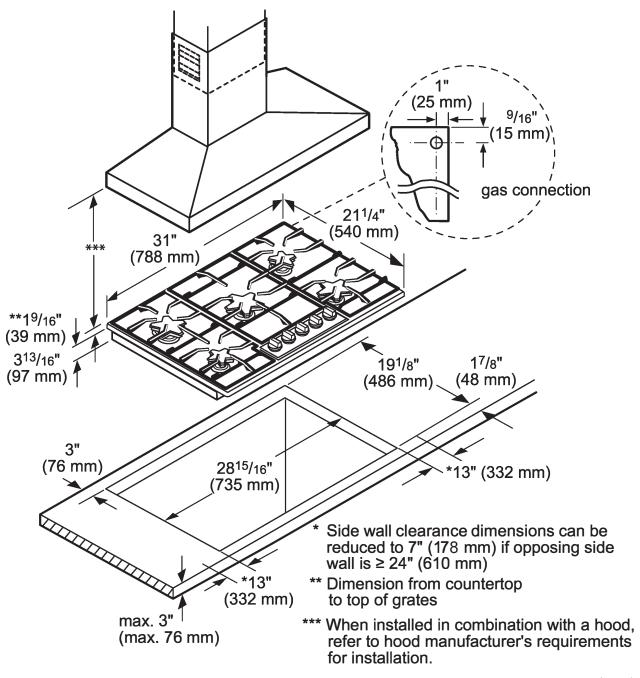
SNPKITPEDW LP Conversion Kit

| GENERAL PROPERTIES | |
|---|-----------------------------------|
| Controls | Metal Knobs |
| Sealed Burners | Yes |
| Grate Material | Cast Iron |
| BURNER PERFORMANCE | |
| Total BTU Load (NG / LP) | 54,000 / 45,200 BTU |
| Power of Front Left Burner (NG / LP) | 8,000 / 6,000 BTU |
| Power of Back Left Burner (NG / LP) | 10,000 / 9,100 BTU |
| Power of Center Burner (NG / LP) | 18,000 / 15,000 BTU |
| Power of Back Right Burner (NG / LP) | 8,000 / 6,000 BTU |
| Power of Front Right Burner (NG / LP) | 10,000 / 9,100 BTU |
| TECHNICAL DETAILS | |
| Watts (W) | 1,800 W |
| Circuit Breaker (A) | 15 A |
| Volts (V) | 120 V |
| Frequency (Hz) | 60 Hz |
| Plug Type | 3 Prong |
| Power Cord Length (in) | 60" |
| Energy Source | Gas |
| Convertible To LP (Kit Required) | Yes |
| DIMENSIONS & WEIGHT | |
| Overall Appliance Dimensions (HxWxD) (in) | 5 3/8" x 31" x 21 1/4" |
| Required Cutout Size (HxWxD) (in) | 3 13/16" x 28 15/16" x 19 1/8" |
| Minimum Distance From Counter Front (in) | 1 1/2" |
| Minimum Distance From Rear Wall (in) | 3" |
| Net Weight (lbs) | 38 lbs |
| WARRANTY | |
| Limited Warranty, Entire Appliance, Parts and Labor | 2 Year |
| | |

Page 1 of 3 2 / 19



30-INCH COOKTOP AND CUTOUT DIMENSIONS

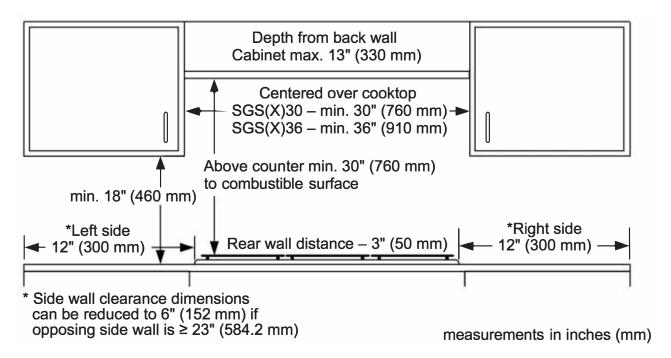


measurements in inches (mm)

Page 2 of 3 2 / 19



CABINET REQUIREMENTS



INSTALLATION ABOVE A THERMADOR WALL OVEN



When installing an oven or oven with a drawer in combination with a cooktop, a minimum distance between the cabinet floor and countertop (B) is required. Reference the table for dimensions. Refer to the oven installation guide for all other measurements.

Page 3 of 3 2 / 19

These warranties give you specific legal rights and you may have other rights that vary from state to state. Full warranty and limited warranty from date of installation. For complete warranty details, refer to your Use & Care manual, or ask your dealer.

Specifications are for planning purposes only. Refer to installation instructions and consult your countertop supplier prior to making counter opening. Consult with a heating and ventilation engineer for your specific ventilation requirements. For the most detailed information, refer to installation instructions accompanying product or write to Thermador indicating the model number. Specifications are correct at time of printing. Thermador reserves the right to change product specifications or design without notice. Some models are certified for use in Canada. Thermador is not responsible for products that are transported from the U.S. for use in Canada.

^{18007354328 |} USA THERMADOR.COM | CANADA THERMADOR.CA | ©2019 BSH HOME APPLIANCES CORPORATION. ALL RIGHTS RESERVED